

10 N 2,5 PL 8Ω

10" | 600 W

Code Z005701

2,5" voice coil Kapton former and Aluminium Winding

PS Spider with Progressive Waves

DAR Cloth surround with Double Asymmetric Rolls Technology (DAR)

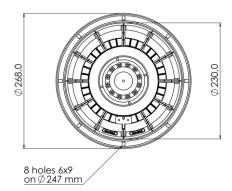
WpT Waterproof Cone Treatment

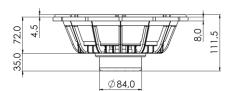
Neodymium Magnet Circuit

VMVc Ventilated Magnet and Voice Coil to reduce Power Compression

96.6 dB sensitivity

Frequency Range 55-3500 Hz





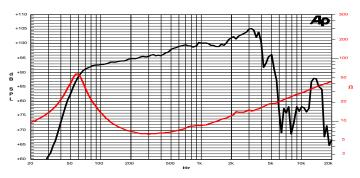
		ations	General Specification
268 mm (10")			Nominal Diameter
8 Ω			Nominal Impedance
300 W			Rated Power AES (1)
600 W		n Power ⁽²⁾	Continuous Program
96.6 dB		(3)	Sensitivity @ 1W/1m
65 mm (2,5")			Voice Coil Diameter
12 mm		Depth	Voice Coil Winding D
8 mm		ו	Magnetic Gap Depth
1.22 T			Flux Density
220 g			Magnet Weight
2.2 kg			Net Weight
		arameters ⁽⁴⁾	Thiele & Small Pa
57.0 Hz	Fs	5.5 Ω	Re
0.39	Qes	4.25	Qms
32.5 g	Mms	0.36	Qts
12.80 Tm	Bxl	240 μm/N	Cms
346.4 cm ²	Sd	40.9 I	Vas
+/-7.0 mm	X var (6)	+/-4.5 mm	X max ⁽⁵⁾
0.50 mH	Le (1kHz)	1.87 %	η_o











Frequency Response on 35 Lt @ 60 Hz Vented Box @ 1W, 1m Free Air Impedance

Constructive Characteristics	
Magnet	Neodymium
Basket Material	Aluminium Die-Cast
Voice Coil Winding Material	Aluminium
Voice Coil Former Material	Kapton
Cone Material	Paper
Cone Treatment	Surface Waterproof Treatment
Surround Material	Treated Cloth
Dust Dome Material	Solid Paper
Mounting Information	
Overall Diameter	268 mm
Baffle Cutout Diameter	232 mm
Mounting Holes	8 holes 6x9 on ø247 mm
Total Depth	111.5 mm
· · · · · · · · · · · · · · · · · · ·	·

(1) Rated Power measured with 2-hour test with pink noise signal, 6dB crest factor, loudspeaker in free air, power calculated on rated Zmin. (2) Power on Continuous Program is defined as 3dB greater than the Rated Power. (3) Calculated by Thiele & Small parameters, for SPL average in box refer to frequency response. (4) Thiele & Small parameters measured with laser system after preconditioning test. (5) Measured with respect to a THD of 10%. (6) Value corresponding to a decay of the Force Factor, or Compliance, or both, equal to the 50% of the small signal value. (7) Drawing dimensions: mm.